



PERFECT







Fluidity of movements

DESIGN

And ideal handiness

The thinness of the arm, the head and the base give the Magic lamp a natural elegance that everyone likes immediately. Its movements are perfectly fluid and allow a wide range of motion: triple articulation of the arm, revolving at 360° on the base, and the head swivels in all directions. « It is simply perfect »

VISUAL COMFORT

And energy-saving

Magic is equipped with LED of the latest generation, lasting 40 years and providing a powerful lighting for a very low electricity consumption.

Fitted with lenses, the LED operate an excellent diffusion of the light on the work surface, thus avoiding any eyestrain.

SMART

Fitted out with all options:

Tactile switch with dimming of the light intensity.

Memorization of the intensity adjustment.

Switching off after 5 hours without use: no unnecessary consumption.



"Magic, a perfect lamp: design, functional, diffusing a quality lighting" / Fits any kind of desk



MAGIC

LED

Technical data



DIMMER TACTILE SWITCH

On the head

Dimming of the light intensity and memorization of the intensity adjustment

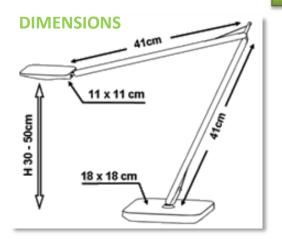
MOVEMENTS

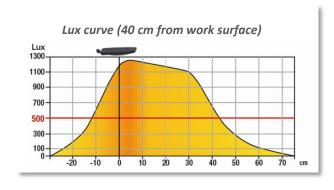
Arm with triple articulation, swivelling at 360° on the base. Head revolving in all directions.

MATERIALS

Head and base in ABS, Arm in recyclable aluminium

520 lumens



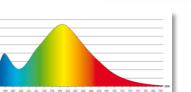




40 years **SOURCE**

- LED built-in*: rated power 5,6W
- * Cannot be replaced
- Driver removable on plug

SPECTRAL CURVE



Eye-safe



INECLIA	ES	
((RoHS	X

SAP no.	Colours	Energy Consumption KW/1000h	Lumen	Lm/W*	Colour T°	CRI	Source's lifetime**	Warranty	Origin	Net Weight	EAN code
400016681	Noir Socle	7	520	93	3000	>80	40 ans	5 ans		2,9kg	3595560002238
400028922	Noir Pince	7	520	93	3000	>80	40 ans	5 ans		750g	3595560004720

^{*} Luminous efficacy based on the rated power of the source

^{**}Calculated on the basis of a 1000 hours use of the lamp per year